

# **SLD Light Source Desktop**

Part Number: IPSDM0901-×××

## 1. Configuration

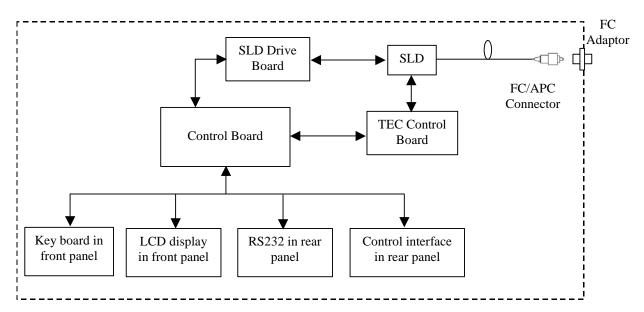


Figure 1 Configuration of IPSDM0901-×××× SLD light source desktop

## 2. Absolute Maximum Ratings

Parameter	Min.	Typ.	Max.	Unit
Power Supply Voltage	100	-	240	VAC
Storage Temperature	-40	-	+85	°C
Humidity	10	-	100	%

# 3. Recommended Operational Condition

Parameter	Min.	Typ.	Max.	Unit
Operating Temperature	10	25	35	°C
Operating Humidity	30	60	75	%



# 4. Optical characteristics

Items	Specifications		ems Specifications		Unit	Notes
	Min.	Typ.	Max.			
Center Wavelength	910	920	940	nm	@ 25°C, CW optical	
(at center of FWHM)					output and optical	
3dB Optical Bandwidth	-	30	-	nm	connector included.	
Optical Output Power	-	3	-	mW		
ASE Ripple @ 0.1nm	-	0.1	-	dB		
Optical Power Stability	-	-	±0.1	dB	Stability test of P <sub>max</sub> after	
(8hr)					0.5 hour warm up at 25°C	
Optical Interface	FC Female Adapter		-			
Fiber Connector	FC/APC		-			
Optical Isolator	None included		-			
Fiber type	SMF/PMF/MMF		-			

#### 5. Electrical characteristics

Item	Spe	Specifications		Unit	Notes		
Item	Min.	Typ.	Max.	Ullit	Notes		
Power Control	Current SLD	control	for	-	Press keyboard in the front panel manually, or via RS232 by computer.		
SLD Drive Current Monitor	SLD dri display			-	Or get data through RS232.		
Keyboard lock	Lock & Key switch for front panel buttons' activation		for front panel		-	A keyboard disable switch in the rear panel.	
Connector for RS232	DB9 Connector, Male.		DB9 Connector, Male.		-	In the rear panel	
Connector for Control	DB9 Co Female.	nnector	•,	1			



## 6. Physical Dimensions and Mechanical Specifications

Size: 344mm(W)×260mm(D)×90mm(H)


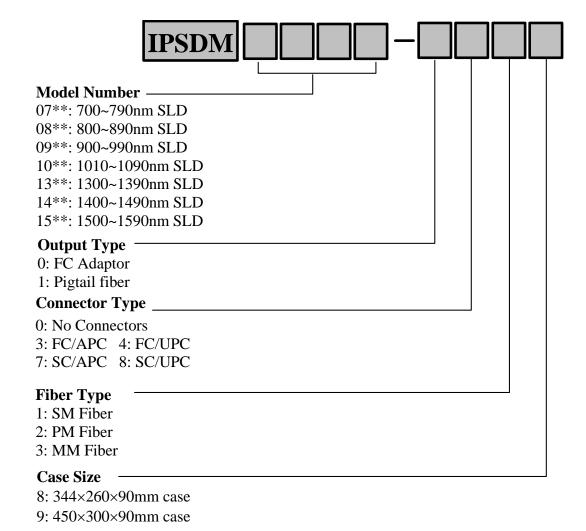


Figure 2 Mechanical drawing of IPSDM0901-xxx8 SLD light source desktop

# **INPHENIX**

#### 7. Part Numbering Structure of SLD light source desktop



**Example:** IPSDM0701-0318: 700nm-type SLD light source desktop in  $344\times260\times90$ mm case with FC adaptor output,  $900\mu$ m SM fiber with FC/APC connector.

#### **Corporate Office**

250 North Mines Rd Livermore, CA 94551 Tel: 925.606.8809 Fax: 925.606.8810 www.inphenix.com sales@inphenix.com